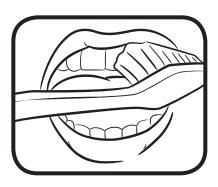
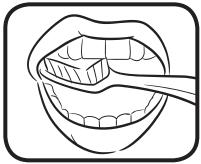
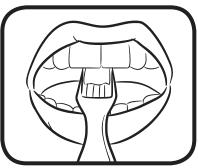
How to Brush



• Place the toothbrush at a 45-degree angle to the gums.

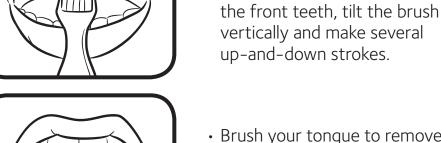


· Move the brush back and forth gently in short strokes.



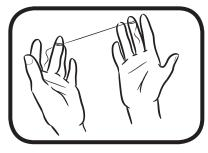
• Brush the outer surfaces, the inside surfaces and the chewing surfaces of all teeth.

• To clean the inside surface of



• Brush your tongue to remove bacteria and keep your breath fresh.

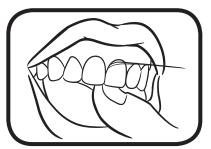
How to Floss



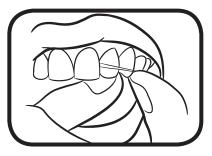
• Use about 18 inches of floss wound around one of your middle fingers, with the rest wound around the opposite middle finger.



· Hold the floss tightly between the thumbs and forefingers and gently insert it between the teeth.



• Curve the floss into a "C" shape against the side of the tooth.



· Rub the floss gently up and down, keeping it pressed against the tooth. Don't jerk or snap the floss.



• Floss all your teeth. Don't forget to floss behind your back teeth.